

Republic Of Ireland Quality Of Postal Service Monitor - 2011 Report

Items Posted On Or Between 1st January 2011 & 30th June 2011



Introduction - I

- Ipsos MRBI has been commissioned by ComReg to monitor the quality of postal service in the Republic of Ireland, in accordance with the European and Irish Standard, I.S. EN 13850 + A1:2007, 'Postal Services Quality of Service Measurement of transit time of end-to-end services for single piece priority mail and first class mail' in parallel with the Guide for the implementation of EN 13850, TR 14709. For monitoring purposes, the universe of post is defined as all single piece priority mail and first class mail posted and delivered in the Republic of Ireland. Monitoring is conducted via a nationwide panel of homes and business premises posting and receiving mail on a continuous basis.
- Reports are issued on a quarterly and annual/year-to-date basis.
- This report represents the year to date and quarterly performance figures for items posted on or between 1st January and 30th June 2011.
- Ipsos MRBI is an independent provider of business information and is a fully owned subsidiary of Ipsos Group.
- To comply with EN 13850 + A1:2007, ComReg has approved the appointment of Dr. Myra
 O'Regan, Department of Statistics, Trinity College, Dublin for the duration of the current contract
 to conduct an annual year-end audit certification of the monitor carried out by Ipsos MRBI, on its
 behalf.



Summary - I

Next Day Delivery – 2011 Year To Date Performance

■ The period 1st January to 30th June 2011 showed a decrease of one percentage point in the Next Day Delivery of single piece priority mail, compared to the annual result 2010 and compared to the same period (1st Jan – 30th June) in 2010, and now stands at 84%. This is ten percentage points below the ComReg target for Next Day Delivery of 94%.

Delivery Within Three Days – 2011 Year To Date Performance

98.6% of single piece priority mail was delivered within three working days of posting between 1st January and 30th June, against a ComReg target of 99.5%.

Next Day Delivery - Q2 2011 Compared With Q1 2011

- There was a decrease of one percentage point in the score for Next Day Delivery of single piece priority mail, from 85% down to 84%, when comparing the period 1st April to 30th June 2011 to 1st January to 31st March 2011.
- The mail flow that saw the largest decrease in performance levels for Next Day Delivery from Q1 2011 to Q2 2011 was Outside Dublin to Local (from 86% in Q1 2011 to 83% in Q2 2011), resulting in this flow being the weakest performing mail flow in Q2 2011.



Summary - II

Next Day Delivery - Q2 2011 Compared With Q2 2010

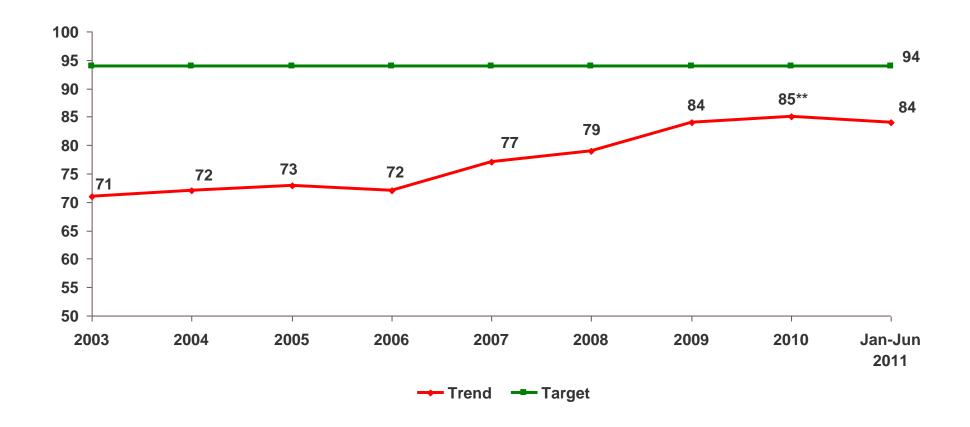
- Performance for Next Day Delivery of single piece priority mail in Q2 2011 has decreased by three percentage points from 87% down to 84% in comparison to the performance measured in Q2 2010.
- Comparing these two quarterly results (Q2 2011 versus Q2 2010), the following shifts are observed for Next Day Delivery across the different variables:
 - Performance of all three induction methods of Collection from Business, Post Office and Post declined in Q2 2011. Post Office experienced the largest decrease, from 87% in Q2 2010 to 82% in Q2 2011. Post Box declined by three percentage points to 83% and Collection from Business decreased by one percentage point to 87%.
 - In Q2 2011 performance of Standard Letters fell to 84%, from 88% in the same quarter last year. Performance of Large Envelopes declined from 83% to 82%. However, Packets improved by one percentage point to 85%.
 - Performance of Stamped mail declined by four percentage points to 83%. Franked mail has fallen to 84%, from 86% in Q2 2010.

Findings

- Full Year Comparisons Vs. YTD



National Next Day Delivery (D+1) Full Year – 2003 to 2011 YTD



^{**}The result shown for 2010 excludes items posted on or between 28th November-15th December and 17th December-30th December due to the unusual weather conditions experienced in these two periods.



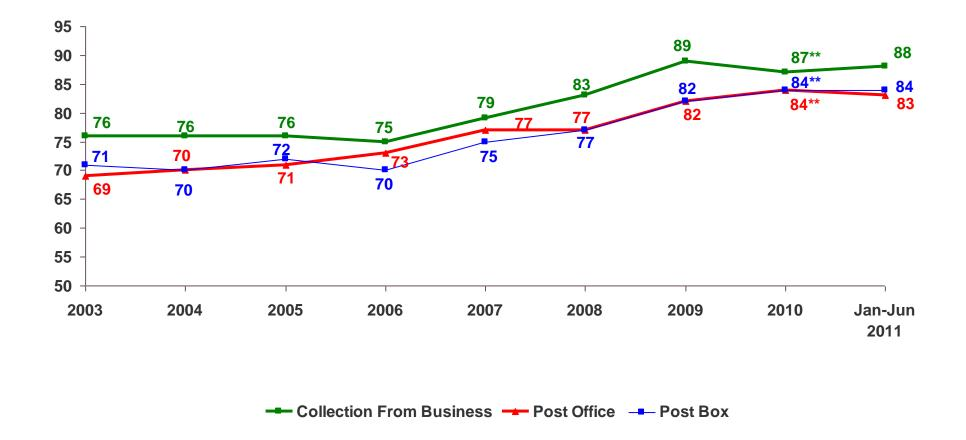
Next Day Delivery (D+1) Items Posted On Or Between 1st Jan to 30th Jun 2011

		DELIVERY (Rol)		
		To Anywhere	To Local (Delivery within county of posting)	To Dublin County
POSTING (Rol)	From Anywhere	84% (+/-1.1%)	85% (+/-1.6%)	85% (+/-1.9%)
	From Dublin County	85% (+/-1.7%)	85% (+/-2.5%)	85% (+/-2.5%)
	From Outside Dublin County	84% (+/-1.4%)	85% (+/-2.1%)	85% (+/-2.7%)

- 1. () figures in brackets relate to accuracy levels at 95% confidence
- 2. Total number of effective observations 14,224
- 3. Dublin County consists of the administrative areas of the Dublin City Council, Fingal County Council, South Dublin County Council and Dun Laoghaire Rathdown County Council.



- By Induction Method* 2003 to 2011 YTD

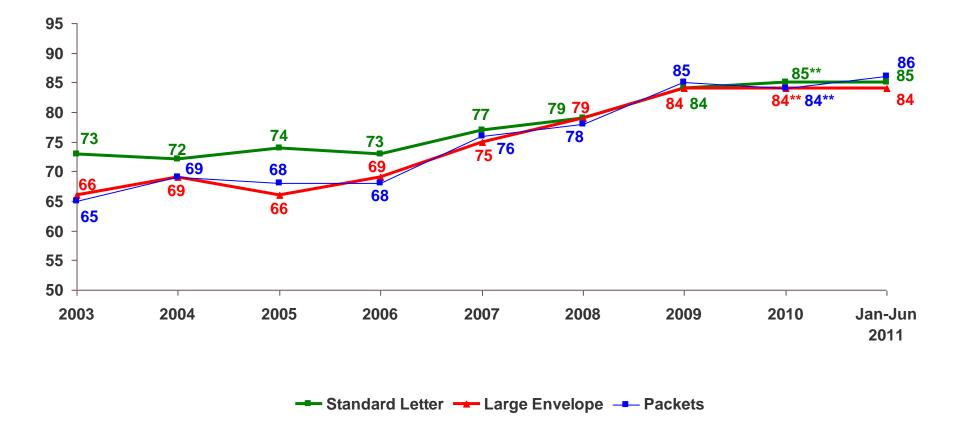


^{*} Metered Box items not reported due to small base sizes





Next Day Delivery (D+1) - By Mail Format* 2003 to 2011 YTD



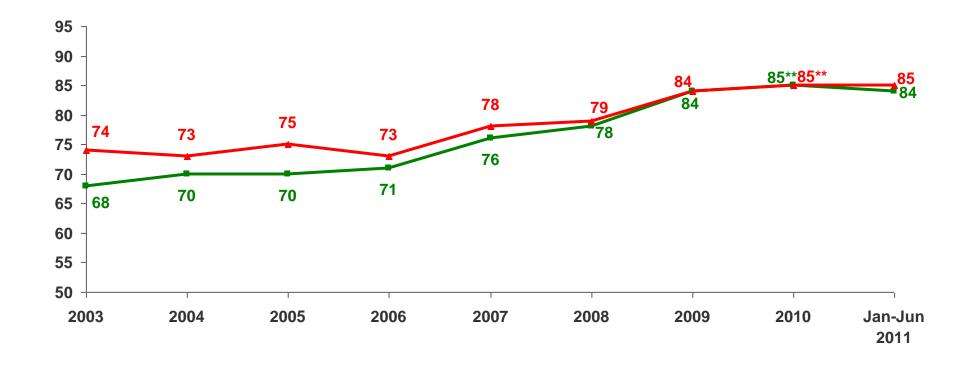
*Standard Letter: Up to C5 size 162mm * 235mm * 5mm. Large Envelope: Up to 400mm * 300mm * 25mm.

Packets: Max size (width + length + thickness) 900mm, Max length 600mm. In roll form (length + twice the diameter) 1040mm, Max length 900mm.





- By Address Method 2003 to 2011 YTD

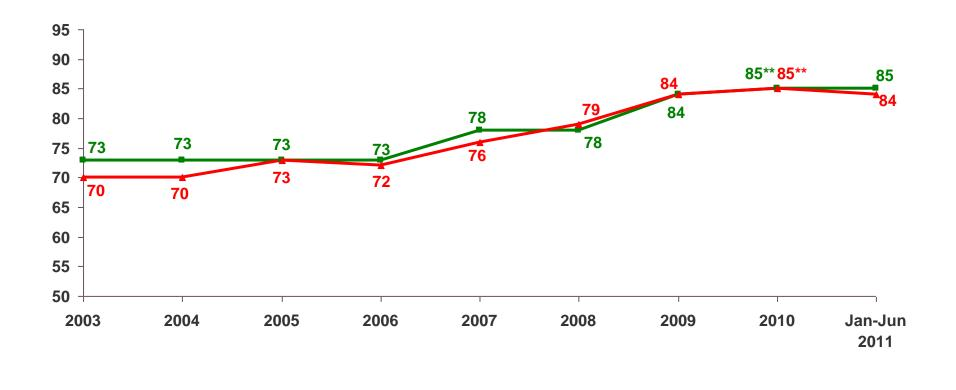








- By Payment Method 2003 to 2011 YTD



-- Metered -- Stamped





Delivery Within Three Days (D+3) Items Posted On Or Between 1st Jan & 30th Jun 2011

		DELIVERY (Rol)		
		To Anywhere	To Local (Delivery within county of posting)	To Dublin County
	From Anywhere	99% (+/-0.3%)	99% (+/-0.5%)	99% (+/-0.7%)
POSTING (Rol)	From Dublin County	98% (+/-0.6%)	98% (+/-0.9%)	98% (+/-0.9%)
	From outside Dublin County	99% (+/-0.3%)	99% (+/-0.4%)	99% (+/-0.7%)

- 1. () figures in brackets relate to accuracy levels at 95% confidence
- Total number of effective observations 14,224
- 3. Dublin County consists of the administrative areas of the Dublin City Council, Fingal County Council, South Dublin County Council and Dun Laoghaire Rathdown County Council.

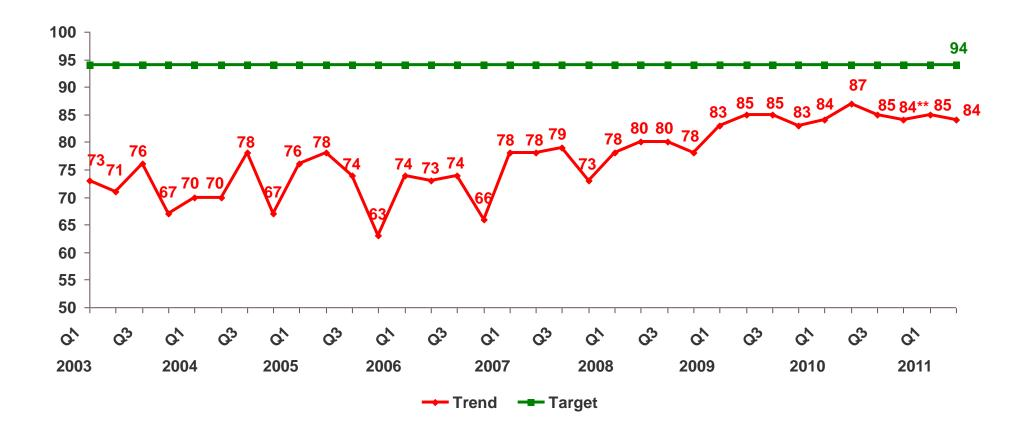


Findings - Quarterly



National Next Day Delivery (D+1)

- Jan 2003 to Jun 2011 By Quarter







Quality Of Postal Service Targets With Quarterly & Full Year An Post Performance for Rol

	TARGET	ACHIEVED Q2 2011	ACHIEVED Jan – Jun 2011	
		Next Day Delivery (D+1)		
From Anywhere to Anywhere	94%	84%	84%	
From Dublin County to Anywhere	94%	84%	85%	
From outside Dublin County to Anywhere	94%	84%	84%	
		Next Day Delivery (D+3)		
From Anywhere to Anywhere	99.5%	98.7%	98.6%	



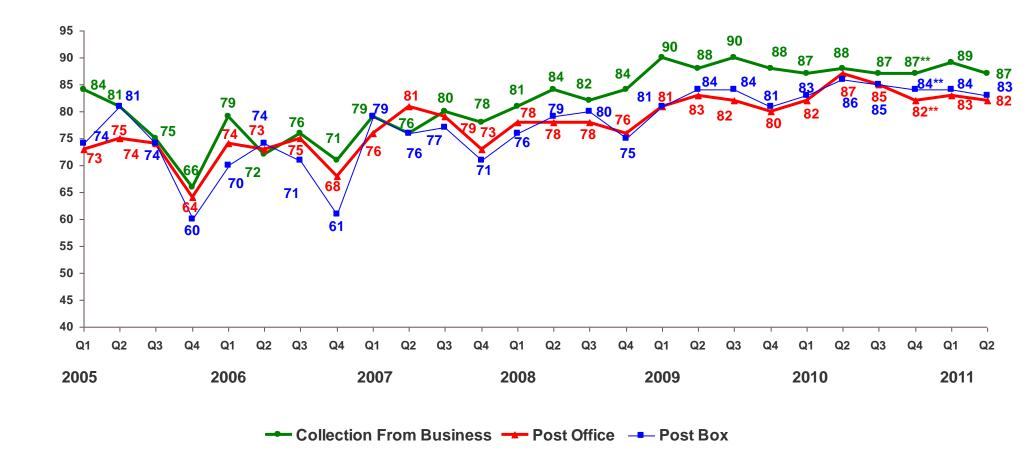
Next Day Delivery (D+1) Items Posted On Or Between 1st Apr to 30th Jun 2011

		DELIVERY (Rol)		
		To Anywhere	To Local (Delivery within county of posting)	To Dublin County
POSTING (Rol)	From Anywhere	84% (+/-1.5%)	84% (+/-2.3%)	85% (+/-2.6%)
	From Dublin County	84% (+/-2.4%)	84% (+/-3.5%)	84% (+/-3.5%)
	From Outside Dublin County	84% (+/-2.0%)	83% (+/-3.2%)	86% (+/-3.4%)

- 1. () figures in brackets relate to accuracy levels at 95% confidence
- 2. Total number of effective observations 7,381
- 3. Dublin County consists of the administrative areas of the Dublin City Council, Fingal County Council, South Dublin County Council and Dun Laoghaire Rathdown County Council.

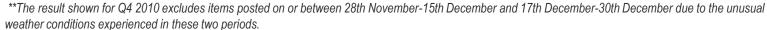


- By Induction Method* Jan 2005 to Jun 2011 By Qtr



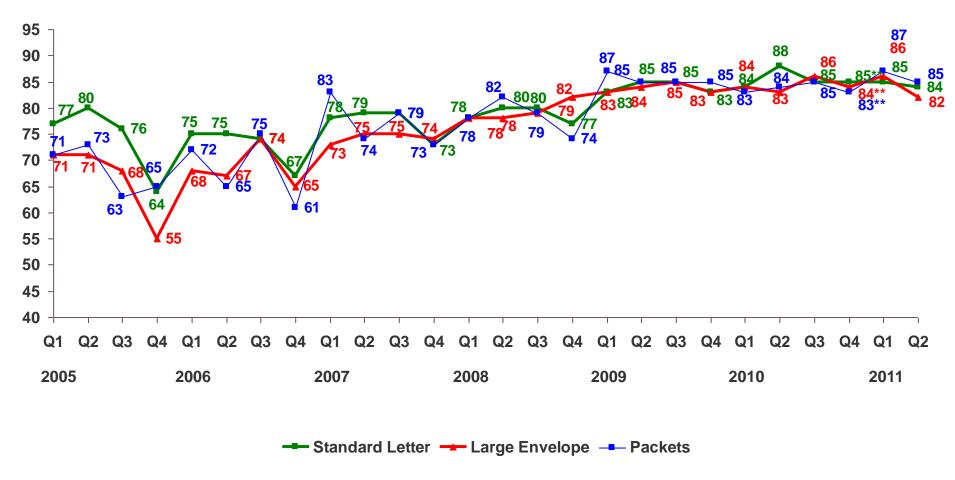
^{*} Metered Box items not reported due to small base sizes







- By Mail Format*Jan 2005 to Jun 2011 By Qtr



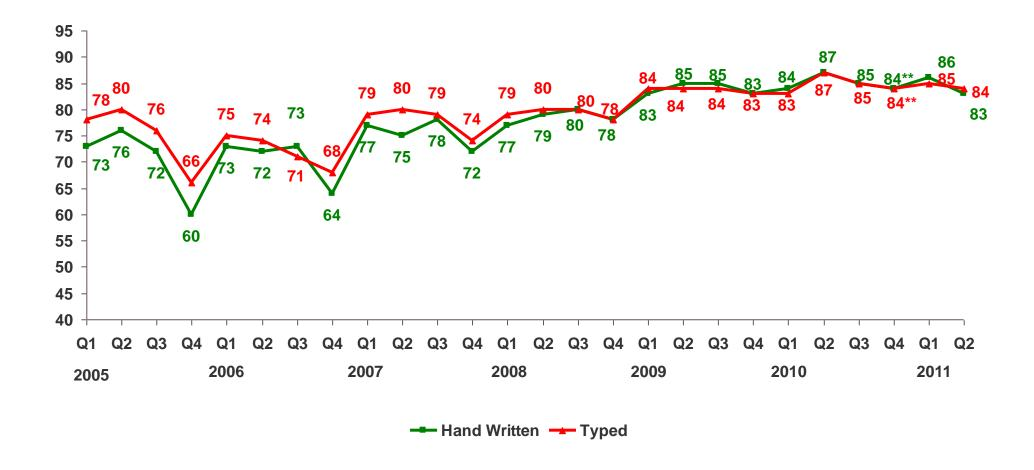
^{*}Standard Letter: Up to C5 size 162mm * 235mm * 5mm. Large Envelope: Up to 400mm * 300mm * 25mm.

Packets: Max size (width + length + thickness) 900mm, Max length 600mm. In roll form (length + twice the diameter) 1040mm, Max length 900mm.





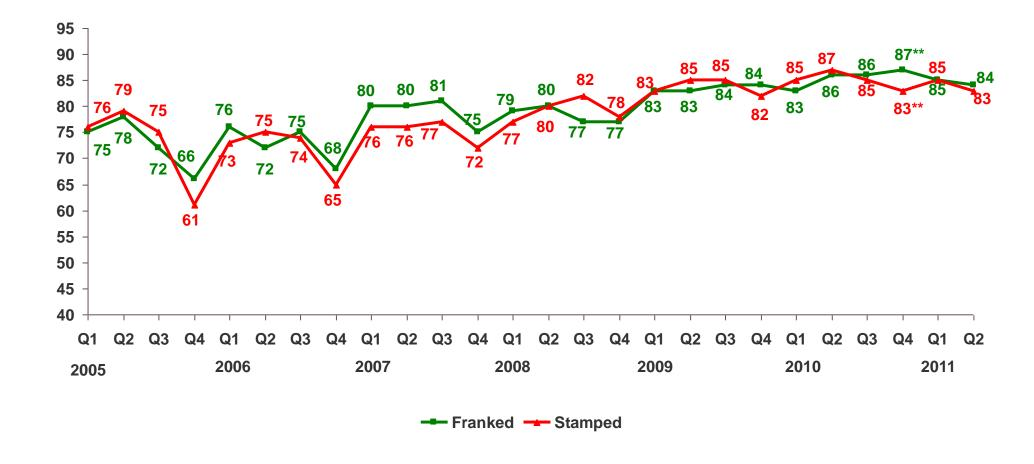
- By Address Method Jan 2005 to Jun 2011 By Qtr







- By Payment Type Jan 2005 to Jun 2011 By Qtr







Delivery Within Three Days (D+3) Items Posted On Or Between 1st Apr & 30th Jun 2011

		DELIVERY (Rol)		
		To Anywhere	To Local (Delivery within county of posting)	To Dublin County
	From Anywhere	99% (+/-0.4%)	99% (+/-0.8%)	99% (+/-1.0%)
POSTING (Rol)	From Dublin County	98% (+/-0.9%)	98% (+/-1.5%)	98% (+/-1.5%)
	From outside Dublin County	99% (+/-0.4%)	99% (+/-0.6%)	99% (+/-0.6%)

^{3.} Dublin County consists of the administrative areas of the Dublin City Council, Fingal County Council, South Dublin County Council and Dun Laoghaire – Rathdown County Council.



^{1. ()} figures in brackets relate to accuracy levels at 95% confidence

Total number of effective observations – 7,381

Methodology & Project Team



Methodology

The method of monitoring is in full accordance with European and Irish Standard, I.S. EN 13850
 + A1:2007 'Postal Services – Quality of Service – Measurement of transit time of end-to-end services for single piece priority mail and first class mail'.

Calculation Of Transit Time

• From the 1st September 2005 onwards mail posted on Saturday and Sunday are treated as mail posted on Monday. This change reflects the fact that there is no longer a weekend collection service. The Last Time of Posting (LTOP) for next-day delivery is clearly displayed on pillar-boxes and states 'No weekend or public holiday collections or deliveries'. Any test mail items posted on a Saturday, Sunday or Public Holiday, delivered on the next working day will be treated as a D+0 item. D+0 items are included in the D+1 figures for the purposes of calculating next-day delivery.



Methodology (Cont'd)

Sample Design

- The sample design corresponds with the most accurate and up-to-date estimates of real mail flow and discriminant characteristics provided by An Post. The sample employs strict proportionality across all key characteristics. Discriminant characteristics are defined as:
 - Method of posting
 - Method of addressing
 - Envelope colour
 - Envelope size
 - Method of payment
 - Day of week of posting
- Regional mail flows are quota controlled with weighting used to restore proportionality.



Methodology (Cont'd)

Geographical Distribution

Stratified random sampling is employed to achieve the required panel geographical distribution.
 All addresses are verified with panellists for accuracy and completeness.

Calculation Of Results

- Accuracy of the transit time is assessed by calculating the variance of the estimator and the design factor, taking into account:
 - number of points of induction and receiving
 - correlation of test items



Project Team

- Damian Loscher Managing Director
- Louise Soye Account Director
- Tara Harris Panel Manager
- Pauline Egan –Research Consultant



Republic Of Ireland Quality Of Postal Service Monitor - 2011 Report

Items Posted On Or Between 1st January 2011 & 30th June 2011

